



LTP	22146.65
R1	22350
R2	22530
S1	21850
S2	21750




LTP	46789.95
R1	47350
R2	47850
S1	46250
S2	45850

- Nifty close positive near 22146.65 forming a bullish candle, the minor term trend in market is negative any bounce back towards 22350 levels would be an opportunity to sell.
- Nifty closing above 22530 will regain a long term positive trend.

- Bank Nifty close negative forming a doji, which indicates a pause in trend.
- Bank Nifty trend has been negative for a long period compare to other Index, for trend change BNF need to close above 48150.

Global Market: Dow Jones (15 Mar) DerMed 38,905.66 -137.66-0.355,150,48 -14.83-0.29**S&P 500** (15 Mar) DerNed 16,128.53 -49.24-0.30Nasdaq (15 Mar) Derwed 7,743.15 FTSE (14 Mar) -29.02-0.37**CAC** (14 Mar) 8,161.42 23.84 0.29 17,942.04 -19.34-0.11 **DAX** (14 Mar)

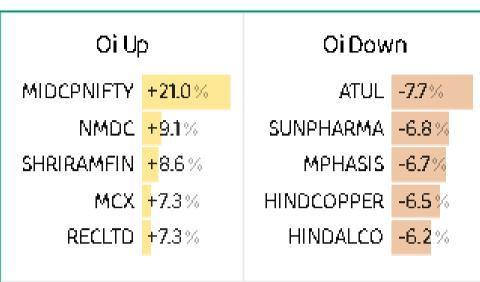


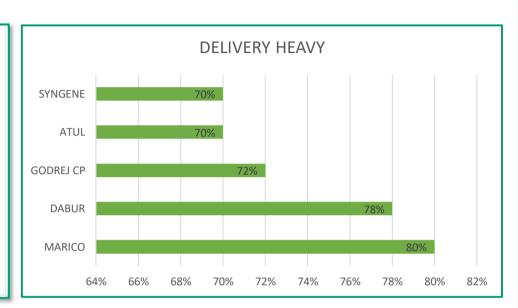
FII - DII Activities:

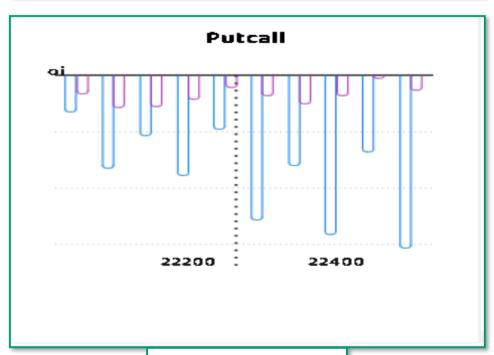
Activity	FII (Cr)	DII (Cr)
Cash	-1356.29	139.47
Future	-711.42	-
Option	-13203.78	-

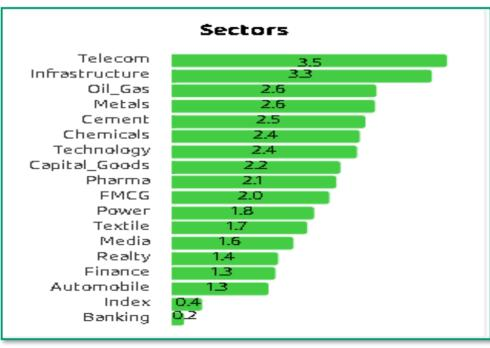


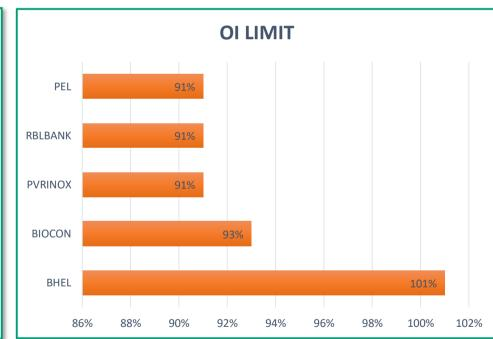










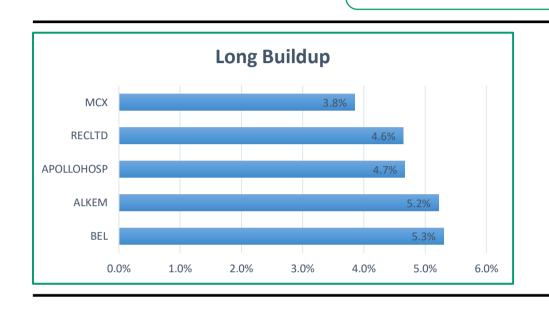


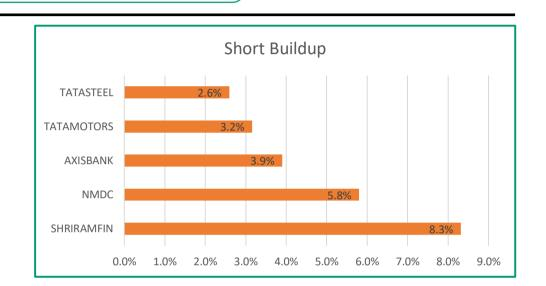
1.12 pcr (+0.47)

Advance Decline A/D Ratio
166 20 8.3



Buildup





Economic Calendar

Time Event Expected Previous

17:00:00 IND- FX Reserves, USD 625.63B

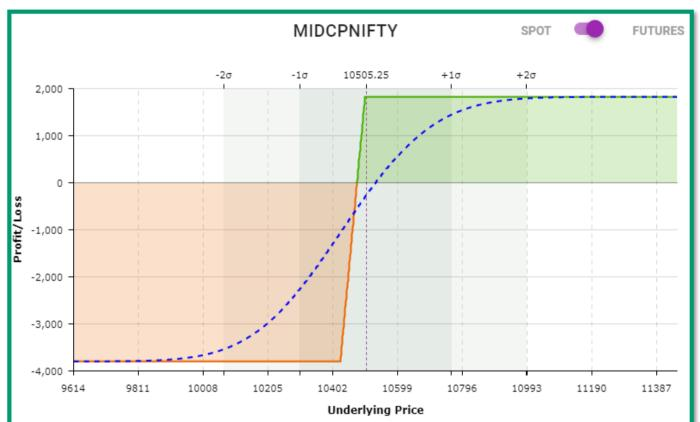


Call of the day (Cash)



BUY: COLPAL: ABOVE: 2680 -2690 SL: 2600 TP: 2860 Rational:Colpal on a daily chart has given a breakout of rising parallel channel with increasing volume. Also price is trading above fast ema (21)

Call of the day (Option)



SIDEWAYS TO BULLISH

Expiry 18h March 24

MIDCPNIFTY: Sell 1* 10500 PE, BUY 1* 10425 PE

Breakeven Range: 10476 Approx. Risk Per Set: 950

Approx. Reward Per Set: 1850



Nifty 50 Snapshot

Script	LTP	CHNG	%CHNG	R1	R2	S1	S2
NIFTY 50	22,146.65	148.95	0.7	22,333	22,520	21,960	21,774
ADANIENT	3,085.00	178.8	6.15	3,235	3,386	2,935	2,784
ADANIPORTS	1,268.00	58.45	4.83	1,322	1,376	1,214	1,160
HINDALCO	526	19	3.75	540	553	512	499
HEROMOTOCO	4,678.00	165.9	3.68	4,839	5,000	4,517	4,356
ONGC	263.95	8.6	3.37	273	282	255	246
HCLTECH	1,677.00	45.5	2.79	1,723	1,770	1,631	1,584
COALINDIA	427.75	10.7	2.57	438	449	417	407
WIPRO	516.7	12.3	2.44	532	547	502	486
BHARTIARTL	1,197.00	28.25	2.42	1,221	1,245	1,173	1,149
INFY	1,649.95	38.55	2.39	1,685	1,720	1,615	1,580
UPL	462.45	10.55	2.33	473	484	452	441
TATACONSUM	1,202.80	23.85	2.02	1,235	1,267	1,171	1,139
CIPLA	1,500.00	28.75	1.95	1,530	1,560	1,470	1,440
BRITANNIA	4,949.00	92.35	1.9	5,054	5,158	4,844	4,740
GRASIM	2,189.90	40.8	1.9	2,239	2,288	2,141	2,092
HDFCLIFE	621	10.95	1.79	638	655	604	587
LT	3,600.00	61.45	1.74	3,681	3,762	3,519	3,438
BPCL	608	10.25	1.71	622	636	594	580
M&M	1,881.50	27.8	1.5	1,916	1,950	1,847	1,813
TCS	4,207.75	58.75	1.42	4,293	4,378	4,123	4,037
SBILIFE	1,507.85	20.5	1.38	1,539	1,569	1,477	1,447
ASIANPAINT	2,898.00	37.85	1.32	2,934	2,970	2,862	2,826
ULTRACEMCO	9,705.00	111.45	1.16	9,889	10,073	9,521	9,337
NESTLEIND	2,610.00	27.05	1.05	2,640	2,670	2,580	2,550



Script	LTP	CHNG	%CHNG	R1	R2	S1	S2
LTIM	5,248.75	53.75	1.03	5,347	5,444	5,151	5,053
TECHM	1,290.30	13.1	1.03	1,315	1,339	1,266	1,241
DIVISLAB	3,514.20	34.4	0.99	3,572	3,629	3,457	3,399
HINDUNILVR	2,335.05	22.45	0.97	2,362	2,390	2,308	2,280
POWERGRID	266.85	2.55	0.96	272	276	262	257
EICHERMOT	3,764.95	29.4	0.79	3,840	3,914	3,690	3,616
SUNPHARMA	1,569.00	10.4	0.67	1,587	1,605	1,551	1,533
KOTAKBANK	1,739.95	10.4	0.6	1,766	1,791	1,714	1,688
TITAN	3,644.00	18.3	0.5	3,687	3,731	3,601	3,557
APOLLOHOSP	6,034.90	26.5	0.44	6,110	6,184	5,960	5,885
RELIANCE	2,870.00	5.65	0.2	2,900	2,929	2,840	2,811
BAJAJ-AUTO	8,390.00	5.1	0.06	8,525	8,660	8,255	8,120
ICICIBANK	1,084.35	0.4	0.04	1,099	1,113	1,070	1,056
NTPC	322.45	-0.05	-0.02	329	335	316	310
MARUTI	11,374.00	-16.15	-0.14	11,472	11,570	11,276	11,178
HDFCBANK	1,457.00	-3.4	-0.23	1,471	1,486	1,443	1,428
DRREDDY	6,285.10	-18.7	-0.3	6,359	6,432	6,211	6,138
TATAMOTORS	968.4	-4.8	-0.49	985	1,003	951	934
BAJAJFINSV	1,563.75	-9.4	-0.6	1,583	1,602	1,544	1,525
TATASTEEL	142.7	-0.95	-0.66	147	151	139	135
ITC	419	-3.45	-0.82	424	428	414	410
SBIN	741	-6.25	-0.84	753	764	729	718
JSWSTEEL	785	-7.95	-1	808	831	762	739
BAJFINANCE	6,380.10	-76.05	-1.18	6,503	6,625	6,257	6,135
INDUSINDBK	1,481.50	-21.15	-1.41	1,511	1,541	1,452	1,422
AXISBANK	1,061.10	-19.3	-1.79	1,079	1,097	1,043	1,025

Kunal N Kamble Sr.Technical Research Analyst

Disclosure:

Bonanza Portfolio Ltd here by declares that views expressed in this report accurately reflect view point with subject to companies/securities. Bonanza Portfolio Ltd is responsible for the preparation of this research report and has taken reasonable care to achieve and maintain independence and objectivity in making any recommendations. Bonanza Portfolio Ltd or its associates or Analyst or his relatives may or may not hold beneficial ownership of 1% or more in the subject company at the end of the month immediately preceding the date of publication of this research report.

Bonanza Portfolio Ltd operates under the regulation of SEBI RegnNo.INH100001666

Disclaimer:

This research report has been published by Bonanza portfolio Ltd and is meant solely for use by the recipient and is not for circulation. This document is for information purposes only and information / opinions/ views are not meant to serve as a professional investment guide for the readers. Reasonable care has been taken to ensure that information given at the time believed to be fair and correct and opinions based thereupon are reasonable, due to the nature of research it cannot be warranted or represented that it is accurate or complete and it should not be relied upon as such. If this report is inadvertently send or has reached to any individual, same may be ignored and brought to the attention of the sender. Preparation of this research report does not constitute a personal recommendation or take into account the particular investment objectives, financials situations, and or needs of individual clients. Past performance is not a guide for future performance. This Report has been prepared on the basis of publicly available information, internally developed data and other sources believed by Bonanza portfolio Ltd to be reliable. This report should not be taken as the only base for any market transaction; however this data is representation of one of the support document among other market risk criterion. The market participant can have an idea of risk involved to use this information as the only source for any market related activity. The distribution of this report in definite jurisdictions may be restricted by law, and persons in whose custody this report comes, should observe, any such restrictions. The revelation of interest statements integrated in this analysis are provided exclusively to improve & enhance the transparency and should not be treated as endorsement of the views expressed in the analysis. The price and value of the investments referred to in this report and the income from them may go down as well as up. Bonanza portfolio Ltd or its directors, employees, affiliates or representatives do not assume any responsibility for, or war rant the accuracy, completeness, adequacy and reliability of such information / opinions / views. While due care has been taken to ensure that the disclosures and opinions given are fair and reasonable, none of the directors, employees, affiliates or representatives of Bonanza portfolio Ltd shall be liable. Research report may differ between Bonanza portfolio Ltd RAs and other companies on account of differences in, personal judgment and difference in time horizons for which recommendations are made. Research entity has not been engaged in market making activity for the subject company. Research analyst has not served as an officer, director or employee of the subject company. Research analyst have not received any compensation/benefits from the Subject Company or third party in connection with the research report

Bonanza Portfolio Ltd .Bonanza House, PlotNo.M-2, Cama Industrial Estate. Walbhat Road ,Goregaon(E),Mumbai–

400063Website: https://www.bonanzaonline.com

SEBIRegn.No.:INZ000212137

BSECM:INB011110237 | BSEF&O:INF011110237 | MSEI: INE260637836

|CDSL:a)12033500|

NSDL:a)IN301477|b)IN301688(Delhi)|PMS:INP000000985|AMFI:ARN-0186